



Elegant and pure: HOPPE mini roses





Purism in the details: HOPPE mini roses

The new mini roses show door handles in a completely new light. They are hardly noticeable when mounted on the door. As a result, the handle itself becomes more prominent, creating a whole new interplay between the handle and door design.

The interior door sets with mini roses are currently available in stainless steel and brass. A standard door set consists of a pair of door handles and the matching handle roses. Escutcheons, which are also available in a special version for bathroom doors, can be added if required.

The sets are all fitted with the patented **HOPPE Quick-Fit connection**, which enables the door handles to be assembled quickly and easily without any tools and ensures a firm fit. The key point of the proven technology is the blocking mechanism, developed by HOPPE, in the door handle receiver component. This holds the solid spindle of the other handle firmly and without play. Simply attach the mini roses and plug in the door handles – all done!

Naturally, HOPPE's interior door sets with mini roses also come with a 10-year operational guarantee.

Choose the right handle shape for you from our modern range and enjoy the pure design of door and handle.









Product range



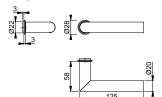
Quick-Fit

Amsterdam – E1400Z/845

dura**plus**®

HOPPE stainless steel handle set on mini-rose without escutcheons for interior doors:

- Bearing: loose door handles, maintenance-free slide bearing
- Connection: HOPPE Quick-Fit connection with HOPPE solid spindle (receiver receiver components)
- Fixing: plug-in mini-roses
- Special feature: non-screw fitting



Stainless steel finish:

F69

Satin

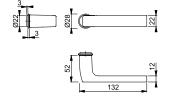
Quick-Fit

Dallas – 1643/845

dura**plus**®

HOPPE aluminium handle set on mini-rose without escutcheons for interior doors:

- Bearing: loose door handles, maintenance-free slide bearing
- Connection: HOPPE Quick-Fit connection with HOPPE solid spindle (spindle receiver components)
- Fixing: plug-in mini-roses
- Special feature: non-screw fitting



Aluminium finishes:

F9016

Traffic white

F9714M Black matt



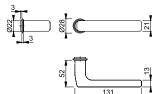
Quick-Fit

Dallas – E1643Z/845

dura**plus**®

HOPPE stainless steel handle set on mini-rose without escutcheons for interior doors:

- Bearing: loose door handles, maintenance-free slide bearing
- Connection: HOPPE Quick-Fit connection with HOPPE solid spindle (receiver receiver components)
- Fixing: plug-in mini-roses
- Special feature: non-screw fitting



Stainless steel finish:

F69

Satin



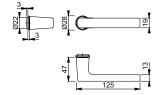
Quick-Fit

Dallas – M1643/845

dura**plus**®

HOPPE brass handle set on mini-rose without escutcheons for interior doors:

- Bearing: loose door handles, maintenance-free slide bearing
- Connection: HOPPE Quick-Fit connection with HOPPE solid spindle (receiver receiver components)
- Fixing: plug-in mini-roses
- Special feature: non-screw fitting



Brass finish:

F41-R

Brushed chrome - Resista®





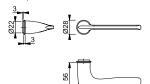
Quick-Fit

Houston – M1623/845

dura**plus**®

HOPPE brass handle set on mini-rose without escutcheons for interior doors:

- Bearing: loose door handles, maintenance-free slide bearing
- Connection: HOPPE Quick-Fit connection with HOPPE solid spindle (receiver receiver components)
- Fixing: plug-in mini-roses
- Special feature: non-screw fitting



Brass finish:

F41-R

Brushed chrome - Resista®



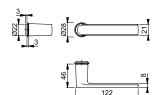
Quick-Fit

Los Angeles – M1642/845

dura**plus**®

HOPPE brass handle set on mini-rose without escutcheons for interior doors:

- Bearing: loose door handles, maintenance-free slide bearing
- Connection: HOPPE Quick-Fit connection with HOPPE solid spindle (receiver receiver components)
- Fixing: plug-in mini-roses
- Special feature: non-screw fitting



Brass finishes:

F41-R

Brushed chrome - Resista®

F49-R

Polished chrome - Resista®



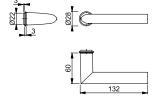
Quick-Fit

Stockholm – 1140/845

dura**plus**®

HOPPE aluminium handle set on mini-rose without escutcheons for interior doors:

- Bearing: loose door handles, maintenance-free slide bearing
- Connection: HOPPE Quick-Fit connection with HOPPE solid spindle (spindle receiver components)
- Fixing: plug-in mini-roses
- Special feature: non-screw fitting



Aluminium finishes:

F9016

Traffic white

F9714M Black matt



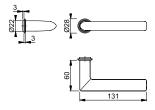
Quick-Fit

Stockholm – E1140Z/845

dura**plus**®

HOPPE stainless steel handle set on mini-rose without escutcheons for interior doors:

- Bearing: loose door handles, maintenance-free slide bearing
- Connection: HOPPE Quick-Fit connection with HOPPE solid spindle (receiver receiver components)
- Fixing: plug-in mini-roses
- Special feature: non-screw fitting



Stainless steel finish:

F69

Satin

Product range / Finish chart



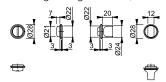


M845S

dura**plus**®

HOPPE brass mini-escutcheon pair with emergency release/turn for bathroom/WC doors:

- Connection: HOPPE solid spindle
- Fixing: with grub screw, additionally with silicone or adhesive



Brass finishes:

Brushed chrome - Resista®

F42-R

Satin nickel - Resista®

(in combination with F69 handle sets)

Polished chrome - Resista®







dura**plus**®

HOPPE brass mini-escutcheon pair for interior doors:

- Fixing: plug-in, additionally with silicone or adhesive
- · Special feature: non-screw fitting





Brass finishes:

F41-R

Brushed chrome - Resista®

F42-R

Satin nickel - Resista®

(in combination with F69 handle sets)

Polished chrome - Resista®

Stainless steel



F69 Satin

Aluminium



F9016 Traffic white



F9714M Black matt

Brass



F41-R

Brushed chrome - Resista®



Polished chrome - Resista®





Satin nickel - Resista®

Door preparation and assembly

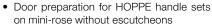


Door preparation

Accurate door preparation is required since the size of the roses has been reduced to a minimum.

The hole for the handle must be 22 mm in diameter. A special drill or CNC machine is recommended for optimum results.







 Door preparation for HOPPE handle sets on mini-rose with escutcheons



 Door preparation for HOPPE handle sets on mini-rose with emergency release and turn for bathroom/WC doors

Assembly

The handle roses are fastened to the door by putting the door handles together thanks to the **HOPPE Quick-Fit connection**.

The M846S escutcheons just need to be plugged together. To attach the MSK91/845S/OL45 bathroom/WC roses, plug the emergency release and turn together and fasten using a grub screw. In both cases, silicone helps to keep the escutcheons fixed to the door.



HOPPE AG · Representative Office Middle East LOB 15, Office 305 · P.O. Box 261833 · Jebel Ali Free Zone · UAE-Dubai Tel. +9714 887 00 58 · www.hoppe.com info.gcc@hoppe.com

HOPPE AG · Via Friedrich Hoppe · CH-7537 Müstair Tel. +41 (0)81 851 66 00 · www.hoppe.com Fax +41 (0)81 851 66 66 · info.ch@hoppe.com